


Multifunctional Autosampler System AOC-6000 Plus

Smart SPME Fibers and Arrow Selection Guide



Solid Phase Micro Extraction (SPME) Method

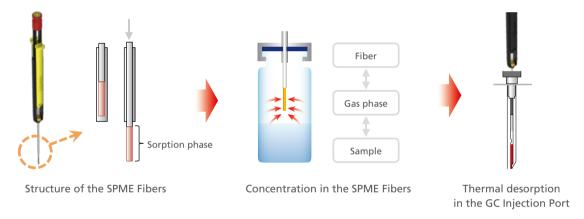
The solid phase micro extraction (SPME) method concentrates volatile compounds in SPME fibers for sample introduction into GC and GCMS. It is used in a wide variety of fields, including food, environmental, chemistry, and life science. It is faster and more convenient than other sample introduction methods and, furthermore, can concentrate volatile compounds without using solvents. Using the AOC-6000 Plus multifunctional autosampler enables automation of all the processes from sampling to analysis and conditioning, and even management of usage logs for Smart SPME fibers and Smart SPME Arrow.

SPME

In the SPME method, SPME fibers are used for sampling. A fiber coated with a sorption phase is stored inside the needle. When the plunger is lowered, the fiber is exposed, and the volatile compounds from the sample are concentrated in the sorption phase.

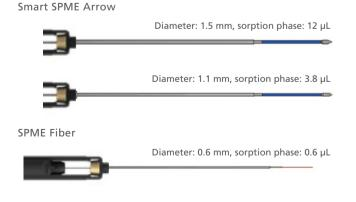
Afterward, the concentrated compounds are loaded into the GC column under thermal desorption at the GC injection port.

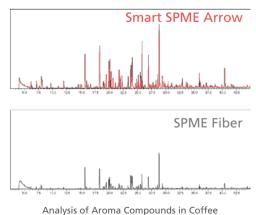
The principle behind the SPME method is movement of the compounds in the sample to the sorption phase in the fibers via the partition coefficient. Accordingly, in order to increase the amount concentrated in the fibers, the sorption phase must be selected to suit the targeted compounds and the sample must be salted out, increasing the sorption phase partition coefficient. The extraction time, the temperature, and the agitation are also important parameters.



Smart SPME Arrow Provides High Sensitivity and High Durability

Smart SPME Arrow, cutting-edge SPME technology, is coated with more adsorbent than conventional SPME fibers, enabling high-sensitivity analysis. Further, the thick and sturdy construction provides high durability.





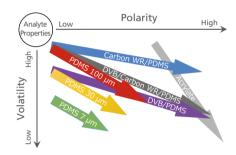
Selection of Smart SPME

Selection of the Sorption Phase

When using SPME fibers and SPME Arrow, the optimal sorption phase for the compounds to be analyzed must be selected.

The Smart SPME fibers and Smart SPME Arrow include various sorption phases, so they can be used in a wide range of analyses.

The following figure and table show the features of each sorption phase corresponding to the targeted compounds. The color of the Smart SPME fibers and Smart SPME Arrow plunger indicates the type of sorption phase, enabling the sorption phase to be ascertained at a glance.



Selection Guide

- PDMS is used for low polarity volatile compounds.
- Carbon WR/PDMS effectively concentrates low molecular weight compounds.
- DVB/PDMS is used for volatile compounds including polar compounds.
- Acrylate is used for high polarity compounds.
- DVB/Carbon WR/PDMS is optimal for a wide range of compounds.

Smart SPME Fibers

Sorption phase	Sorption phase Target compound Molecular weight		Polarity	Concentration method
PDMS, 7 μm	Non-polar, high boiling point compounds	125-600	Non Polar	Absorption
PDMS, 30 µm	Non-polar, medium boiling point compounds	80-500	Non Polar	Absorption
PDMS, 100 μm	Non-polar to medium polarity volatile compounds	s 60-275	Non Polar	Absorption
Acrylate, 100 μm	Polar, medium boiling point compounds, and pheno	ls 80-300	Polar	Absorption
Carbon WR/PDMS, 120 μm	Low molecular weight, low boiling point compounds	s 30-225	Non Polar	Adsorption
DVB/PDMS, 120 μm	Polar, volatile compounds, amines, and alcohol	s 60-300	Bipolar	Adsorption
DVB/Carbon WR/PDMS, 120 μm	A wide range of volatile compounds	30-300	Bipolar	Adsorption

Smart SPME Arrow

Sorption phase	Diameter	Target compound	Molecular weight	Polarity	Concentration method
PDMS, 100 μm	1.1 mm/1.5 mm	Non-polar to medium polarity volatile compounds	60-275	Non Polar	Absorption
Acrylate, 100 μm	1.1 mm	Polar, medium boiling point compounds, and phenols	80-300	Polar	Absorption
Carbon WR/PDMS, 120 μm	1.1 mm/1.5 mm	Low molecular weight, low boiling point compounds	30-225	Non Polar	Adsorption
DVB/PDMS, 120 μm	1.1 mm/1.5 mm	Polar, volatile compounds, amines, and alcohols	60-300	Bipolar	Adsorption
DVB/Carbon WR/PDMS, 120 µm	1.1 mm/1.5 mm	A wide range of volatile compounds	30-300	Bipolar	Adsorption
PDMS, 250 μm	1.5 mm	Non-polar to medium polarity volatile compounds	60-275	Non Polar	Absorption

Selection of the Extraction Method

With the SPME method, the sensitivity and compounds that can be measured vary with the extraction method. Accordingly, the extraction method must be selected to suit the analysis objective.

Headspace sampling is the most often used SPME extraction method. It can accommodate a wide range of volatile sample compounds including liquids, solids, and highly viscous samples. In contrast, with direct immersion sampling, the SPME fibers are dipped directly into the liquid sample. This method can accommodate high polarity, high boiling point compounds, which are difficult to collect using headspace sampling. Smart SPME Arrow is particularly durable and optimal for direct immersion sampling. In direct immersion sampling, when the sample contains a solvent that causes PDMS swelling, use of the wide sleeve type is recommended to prevent peeling off of the sorption phase. Additionally, inclusion of the washing step with the recommended solvent is recommended when salting out and for samples containing large matrix quantities.



Headspace Sampling

- Accommodates samples with a wide range of forms and matrices
- Compatible with volatile compounds
- Smart SPME fibers and Smart SPME Arrow can be used.

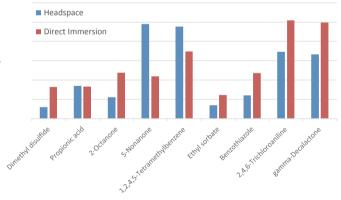


Suitable for liquid samples

Direct Immersion Sampling

- Can concentrate high polarity, high boiling point compounds, which are hard to vaporize
- If there is PDMS swelling, use the wide sleeve Smart SPME Arrow.

The figure at right shows a comparison of the response of headspace sampling and direct immersion sampling using Smart SPME Arrow (PDMS, 250 µm). Low vapor pressure compounds are collected very efficiently with headspace sampling. Highly polar, high boiling point components tend to be collected very efficiently



Selection of Glass Inserts

with direct immersion sampling.

Favorably shaped peaks can be obtained by selecting the optimal GC glass insert for the Smart SPME fibers or Smart SPME Arrow. When using Smart SPME fibers, if glass inserts for liquid injection are used, the bandwidth for low boiling point compounds will widen, resulting in broadly shaped peaks. For this reason, with the SPME method, sharp peaks can be obtained by using glass inserts with as narrow an inner diameter as possible.

- When using Smart SPME fibers, select a glass insert with a narrow 0.8 mm inner diameter for SPME.
- When using Smart SPME Arrow with an outer diameter of 1.1 mm, use glass inserts for SPME Arrow with an inner diameter of 1.3 or 1.7 mm.
- When using Smart SPME Arrow with an outer diameter of 1.5 mm, use glass inserts for SPME Arrow with an inner diameter of 1.7 mm.

Ordering Guide

Smart SPME Fiber

No.	Sorption phase	Phase thickness	Color code	P/N (1 pc)	P/N (3 pcs)	P/N (5 pcs)
1	Polydimethylsiloxane (PDMS)	7 μm	Green	227-35342-01	227-35342-03	227-35342-05
2	Polydimethylsiloxane (PDMS)	30 µm	Golden	227-35343-01	227-35343-03	227-35343-05
3	Polydimethylsiloxane (PDMS)	100 μm	Red	227-35344-01	227-35344-03	227-35344-05
4	Acrylate	85 μm	Grey	227-35348-01	227-35348-03	227-35348-05
5	Carbon Wide Range (WR)/PDMS	95 μm	Dark Blue	227-35347-01	227-35347-03	227-35347-05
6	Divinylbenzene (DVB)/PDMS	65 μm	Violet	227-35346-01	227-35346-03	227-35346-05
7	DVB/Carbon WR/PDMS	80 µm	Dark Grey	227-35345-01	227-35345-03	227-35345-05
	Smart SPME fiber for method developing 1 (No. 1, 2, 3, 4 and 5)					
	Smart SPME fiber for method developing 2 (No. 3, 4, 5, 6 and 7)					227-35350-01

Smart SPME Arrow

No.	Diameter	Sorption phase	Phase thickness Color code		P/N (1 pc)	P/N (3 pcs)	P/N (5 pcs)
1	1.1 mm	Polydimethylsiloxane (PDMS)	100 μm	Red	227-35334-01	227-35334-03	227-35334-05
2*	1.5 mm	Polydimethylsiloxane (PDMS)	100 μm	Red	227-35338-01	227-35338-03	227-35338-05
3	1.1 mm	Acrylate	100 μm	Grey	227-35330-01	227-35330-03	227-35330-05
4	1.1 mm	Carbon Wide Range (WR)/PDMS	120 µm	Light Blue	227-35331-01	227-35331-03	227-35331-05
5*	1.5 mm	Carbon Wide Range (WR)/PDMS	120 µm	Light Blue	227-35335-01	227-35335-03	227-35335-05
6	1.1 mm	Divinylbenzene (DVB)/PDMS	120 µm	Violet	227-35332-01	227-35332-03	227-35332-05
7*	1.5 mm	Divinylbenzene (DVB)/PDMS	120 µm	Violet	227-35337-01	227-35337-03	227-35337-05
8	1.1 mm	DVB/Carbon WR/PDMS	120 µm	Dark Grey	227-35333-01	227-35333-03	227-35333-05
9*	1.5 mm	DVB/Carbon WR/PDMS	120 µm	Dark Grey	227-35336-01	227-35336-03	227-35336-05
10	1.5 mm	Polydimethylsiloxane (PDMS)	250 μm	Black	227-35339-01	227-35339-03	227-35339-05
	Smart SPME Arrow for method development 2 (No. 1, 3, 4, 6 and 8)						

 $[\]star$ Use the SPME Arrow wide sleeve type for applications in which the PDMS layer might swell due to the solvent.

Glass Inserts

Part Name	P/N	Remarks
Smart SPME Inserts, 5 pc.	221-75196	
Smart SPME Arrow Inserts, Inner Diameter 1.3 mm, 3 pc.	227-35327-03	For Smart SPME Arrow with an outer diameter of 1.1 mm
Smart SPME Arrow Inserts, Inner Diameter 1.7 mm, 3 pc.	227-35328-03	For Smart SPME Arrow with an outer diameter of 1.1 mm or 1.5 mm

Vials

Part Name	P/N	Quantity
20 mL Screw Vial, Transparent	227-34141-01	100
Magnetic Screw Cap and Septum for 10-20 mL, Silicone (white)/PTFE (blue)	227-34152-01	100
Low Bleed Septum for SPME, Magnetic Screw Cap and Septum for 10-20 mL, Silicone (reddish brown)/PTFE (dark reddish-brown)	225-47192-91	100

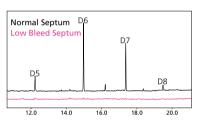
Low Bleed Septum for SPME

SPME analyses often detect peaks of cyclic siloxanes from septums, which can interfere with the analytes. The newly developed low bleed septum for SPME minimizes the bleed of siloxanes derived from the septum.





Low Bleed Septum for SPME



Evaluation by blank analysis, vial heating condition 80 °C (Normal Septum vs Low Bleed Septum)



For Research Use Only. Not for use in diagnostic procedures.
This publication may contain references to products that are not available in your country. Please contact us to check the availability of

This publication may contain references to products that are not available in your country. Please contact us to check the availability of these products in your country.

Company names, products/service names and logos used in this publication are trademarks and trade names of Shimadzu Corporation, its subsidiaries or its affiliates, whether or not they are used with trademark symbol "TM" or "®".

Third-party trademarks and trade names may be used in this publication to refer to either the entities or their products/services, whether or not they are used with trademark symbol "TM" or "®".

Shimadzu disclaims any proprietary interest in trademarks and trade names other than its own.

The contents of this publication are provided to you "as is" without warranty of any kind, and are subject to change without notice. Shimadzu does not assume any responsibility or liability for any damage, whether direct or indirect, relating to the use of this publication.